

System extensions -Futura-

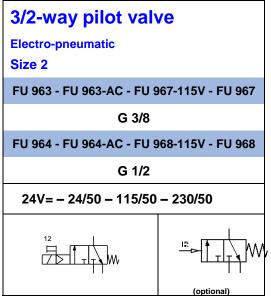




Electro-pneumatically operated 3/2-way solenoid valve

for pressurising and relieving downstream pneumatic

The valve is operated (opened) by a continuous



Ordering information

- The valves are delivered in single packs

- Connector socket included

Characteristics

electrical signal.

systems by remote control.

Description

Туре	FU 963 - FU 963-AC - FU 967-115V · FU 967	FU 964 - FU 964-AC - FU 968-115V - FU 968	
Port (thread)	G 3/8 (optional: NPTF)	G 1/2 (optional: NPTF)	
Port (air relief)		G 1/2	
Type of construction – start-up valve	3/2-v	3/2-way seat valve	
Medium	Compressed	Compressed air, neutral gases	
Mounting position	Interconnected devices	Interconnected devices vertical / single devices any	
Temperature (medium / ambient)	Ma	Max. 50 °C	
Input pressure Pin	2 to 10 bar (highe	2 to 10 bar (higher pressures on request)	
Standard voltage	24 V= ; 24V/50Hz ;	24 V= ; 24V/50Hz ; 115V/50Hz ; 230V/50Hz	
Electrical power input		DC: 1 to 2.5 W AC: 3 VA	
Cyclic duty factor		100%	
Nominal flow Qn	4500 l/min (Pir	4500 l/min (Pin = 6 bar, Δp = 1 bar)	
Operation	Electro-pneumatic Opti	onal: Pneumatic (G 1/8 female port)	
Electrical connection		Connector socket EN 175301-803, form C / ISO 15217 2 poles + PE	
Degree of protection	IP65 acc	IP65 acc. to DIN 40050	
Mounting type	Bracket, wall mounting		

Materials

Part	Material	
Head piece	IXEF1022®	
Cover	Schulaform®	
Piston	Brass / NBR	
Grooved ring	AI	
Counter-pressure spring	Stainless steel	
O-ring	NBR	
Threaded plate	Die-cast zinc	

Standards and directives

98/37/EC (PED)	Scope: Art. 3, Section 3 Unmarked (acc. to Annex II, Diagram 2, Art. 3, Section 3 is applicable)
ISO 4414	(Pneumatic fluid power – General rules and safety requirements for systems and their components)

System extensions -Futura-



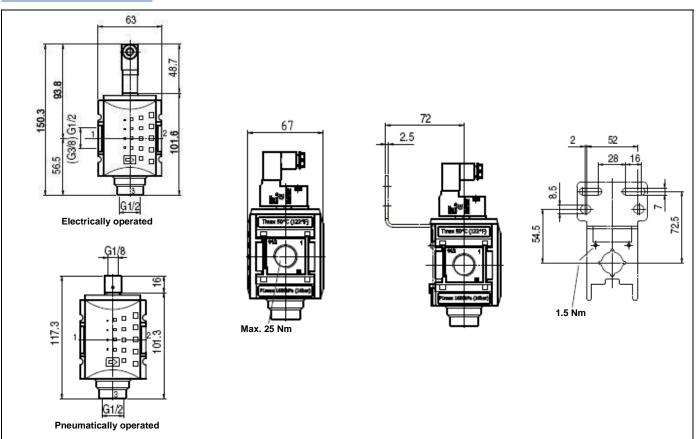
Accessories

Designation	Art. No.
Mounting bracket, incl. screws	H 852
Wall bracket, incl. screws	WK 102
Joiner set, incl. screws	KP 200
Silencer, sintered bronze (short)	564-2
Connector, form C	1920.FU
Silencer, sintered bronze	567-4/M
Silencer, sintered bronze (short)	564-4

Spare parts

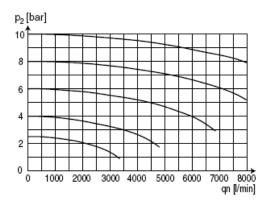
Designation	Art. No.
Pilot valve 24 VDC	400-900-42
Pilot valve 115 VAC / 50 Hz	400-900-115
Pilot valve 230 VAC / 50 Hz	400-900-17
Pilot valve 24 VAC / 50 Hz	400-900-301
Wall bracket with connection thread G 3/8	WK 102-38
Wall bracket with connection thread G 1/2	WK 102-12
Wall bracket with connection thread G 3/4	WK 102-34

Dimensions



Flow rates

Flow characteristic



Return exhaust

